### **Department of Public Lands & Buildings**

Page 1 of 1

### 3<sup>rd</sup> FLOOR RENOVATION RFQ: ADDENDUM No. 1

DATE: February 20, 2019 METHOD OF DELIVERY: EMAIL\Procurement web-site

PROJECT NAME & NO.: 3<sup>rd</sup> Floor Renovation Project

**RE:** Drawings & Forms

**TO:** All Bidding General Contractors


The following information supplements and/or supersedes the Tender documents dated Feb 4th 2014

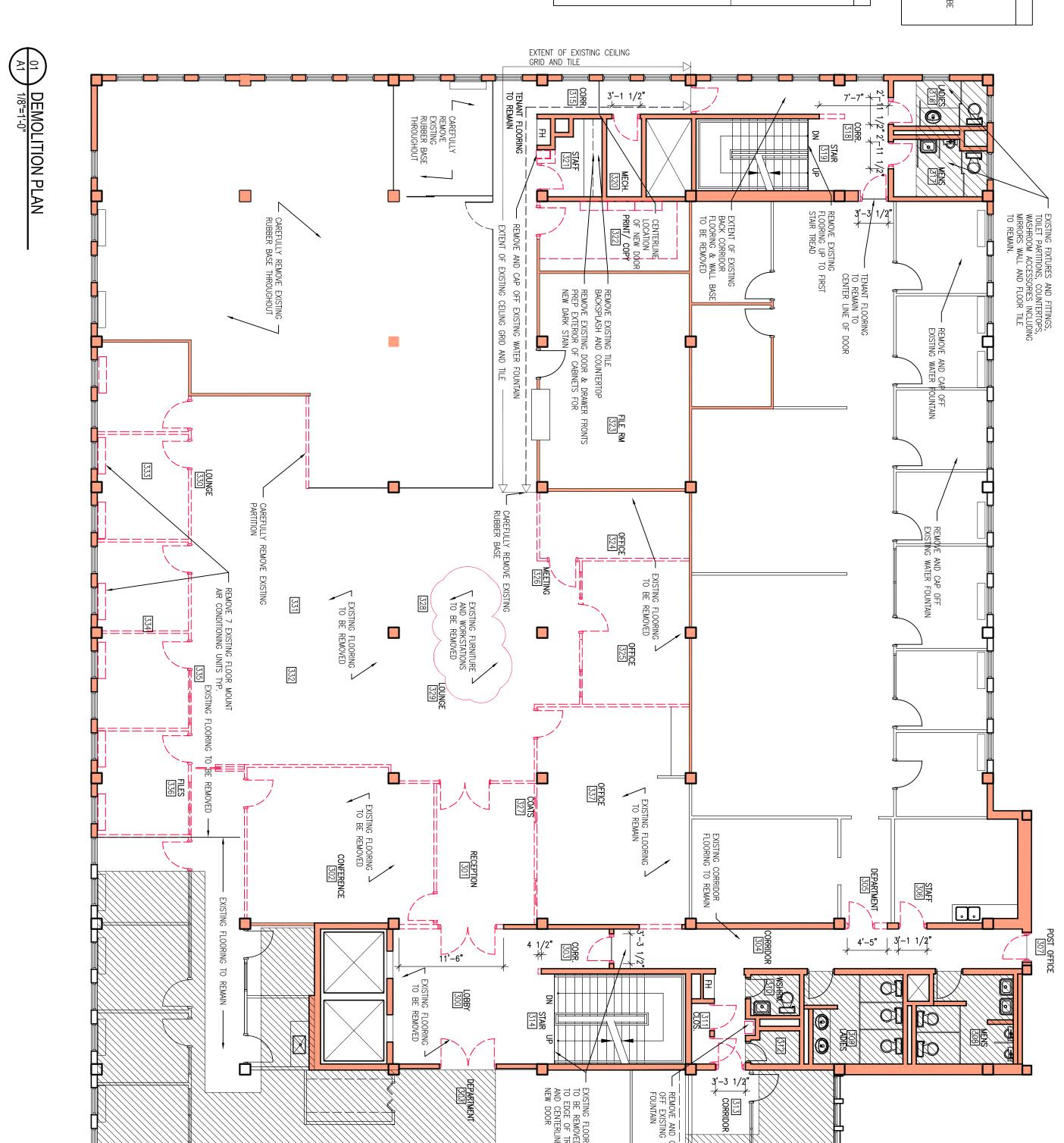
This Addendum forms part of the contract documents and is to be read, interpreted and coordinated with all other parts. The cost of all work contained herein is to be included in the contract sum. The following revisions supersede the information contained in the original drawings and specifications issued for the above named project to the extent referenced and shall become part thereof. Acknowledge receipt of this addendum by inserting its number and date on the Request for Proposal. Failure to do so may subject the bidder to disqualification.

**No.: DESCRIPTION:** 

- A. ARCHITECTURAL REVISIONS:
- 1. MODIFY drawings A1-A09 (see Attached)
- B. FORMS
- 1. **LOCAL BENEFITS FORM** (see attached, must be return with RFQ)


End of Addendum 1







**DEMOLITION PLAN** NOV 2018 DATE: 1/8"=1'-0" SCALE:

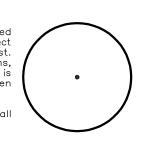


18 032


SW


PROJECT NO:

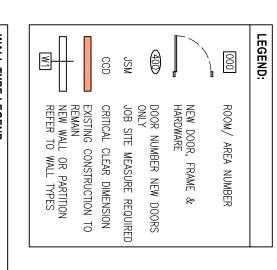
All Drawing, Specifications, and Related Documents are copyright of the architect and must be returned upon request. Reproduction of Drawings, Specifications, and Related Documents in part or whole is forbidden without the architects written permission.

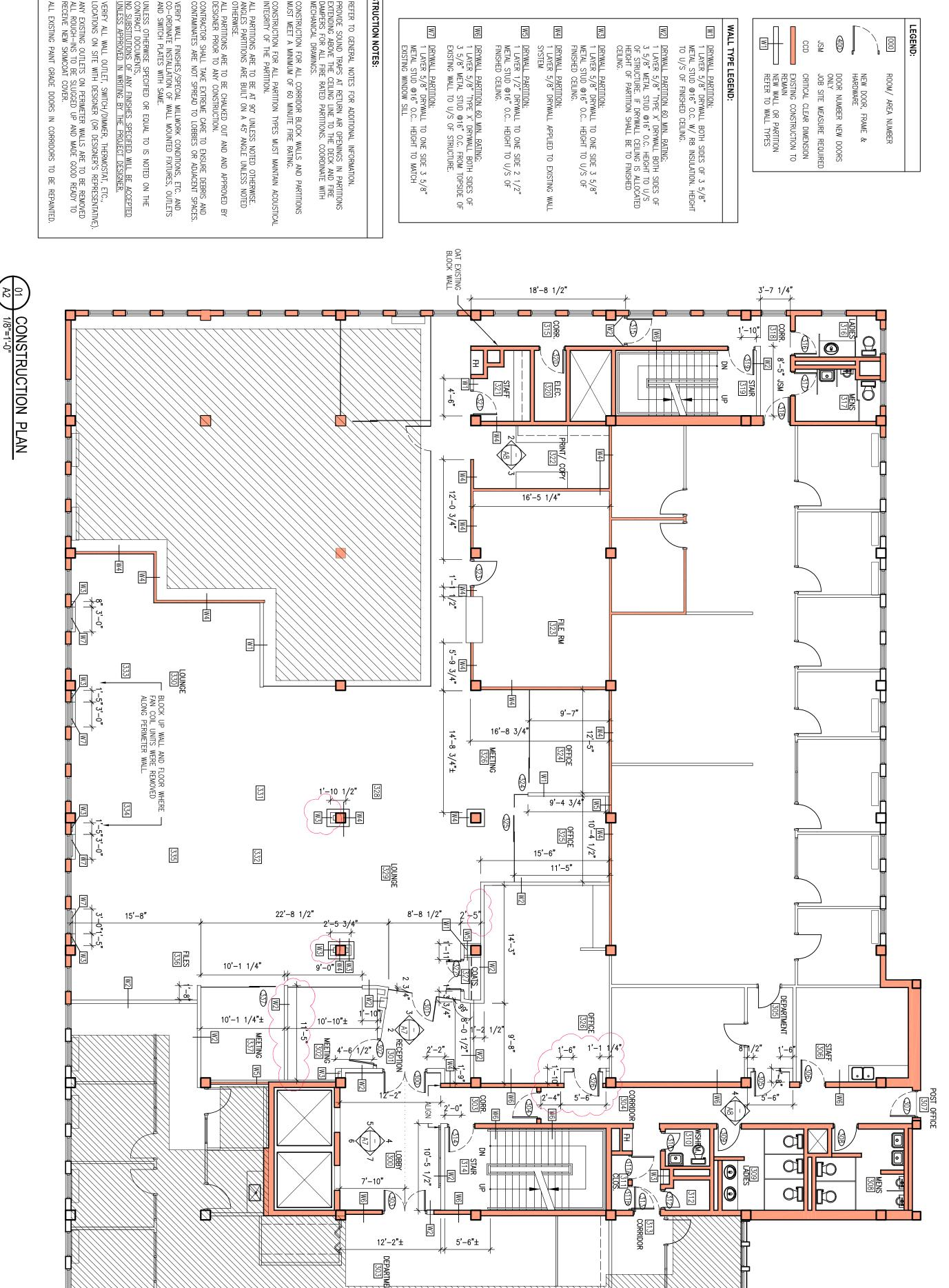


\			
	$\sqrt{3}$	FEB 20/19	ISSUED ADD #1
	2	DEC 2018.	ISSUED FOR TENDER
	$\triangle$	DEC 2018.	ISSUED FOR BUILDING PERMIT
	REV.#	REV. Date	REV. Notes












**CONSTRUCTION PLAN** 


18 032 PROJECT NO: SW DRAWN BY: NOV 2018 DATE: 1/8"=1'-0" SCALE:

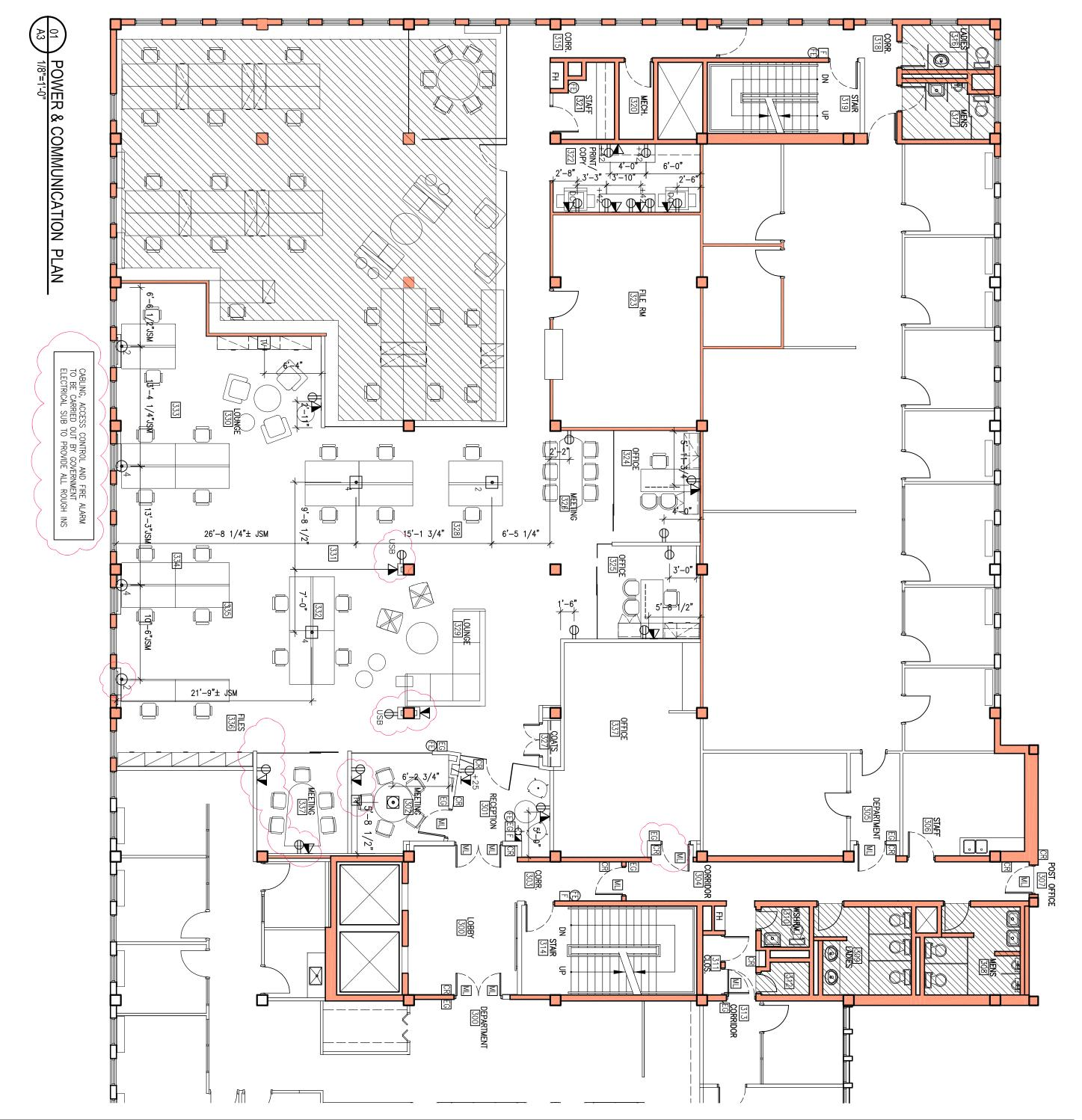


All Drawing, Specifications, and Related Documents are copyright of the architect and must be returned upon request. Reproduction of Drawings, Specifications, and Related Documents in part or whole is forbidden without the architects written



\			
	3	FEB 20/19	ISSUED ADD #1
/	2	DEC 2018.	ISSUED FOR TENDER
	$\triangle$	DEC 2018.	ISSUED FOR BUILDING PERMIT
	REV.#	REV. Date	REV. Notes








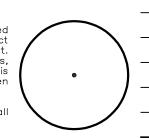
### 30 PARLIAMENT STREET HAMILTON, BERMUDA POWER & COMMUNICATIONS PLAN

GAB 3RD FL. PUBLIC LA	NDS	3
30 PARLIAMENT STREET	PROJECT NO	: 18 032
HAMILTON, BERMUDA	DRAWN BY:	SW
POWER &	DATE:	DEC 2018
COMMUNICATIONS PLAN	SCALE:	1/8"=1'-0"





Contractors must check and verify all dimensions on job.

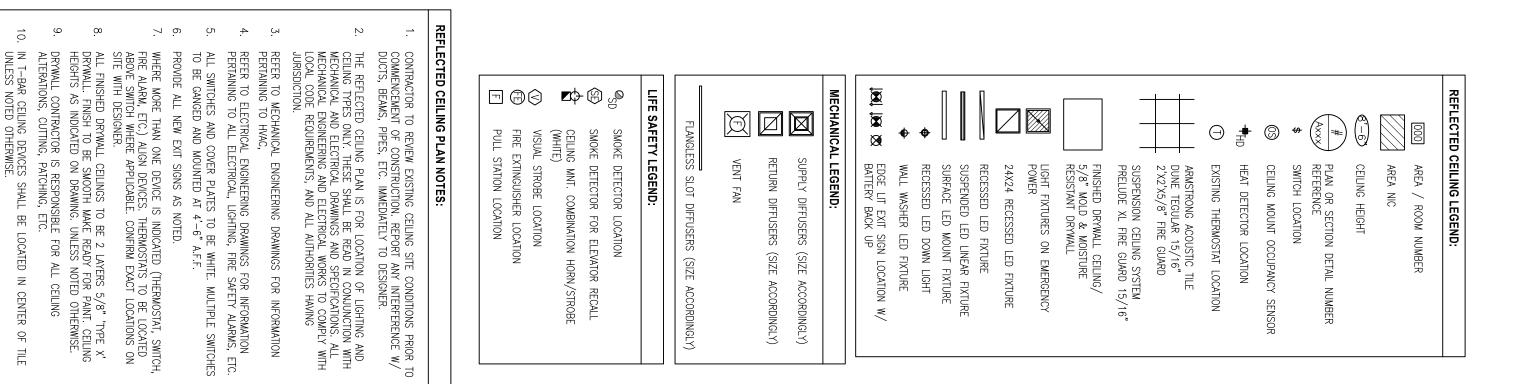


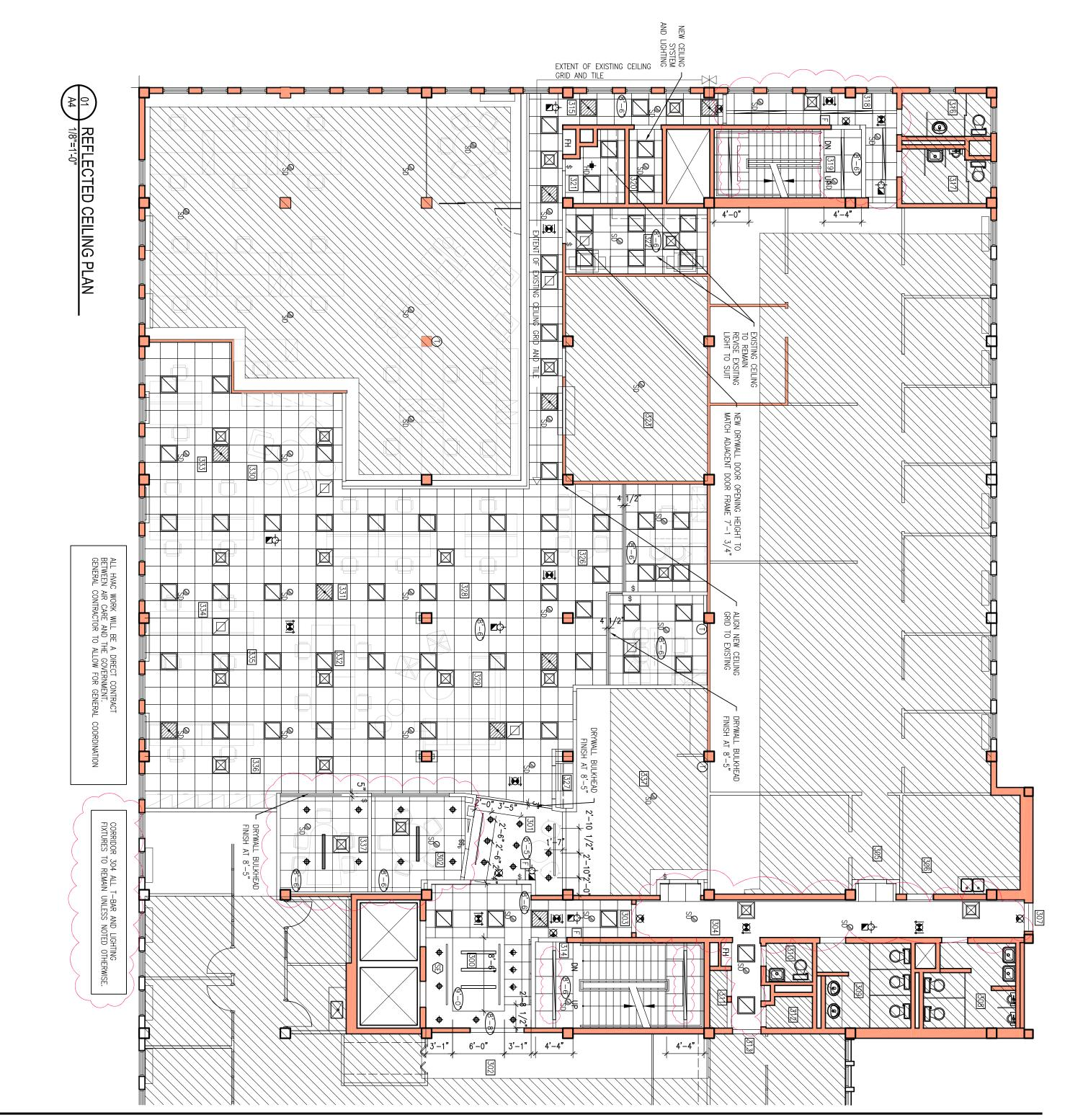
$\sqrt{3}$	FEB 20/19	ISSUED ADD #1
2	DEC 2018.	ISSUED FOR TENDER
$\triangle$	DEC 2018.	ISSUED FOR BUILDING PERMIT
REV.#	REV. Date	REV. Notes

POWER & COMMUNICATIONS LEGEND

DEDICATED CIRCUIT FOR OUTLET

DUPLEX OUTLET



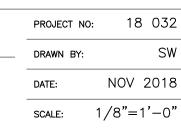





10.


CLEAN ALL LIGHT FIXTURES UPON COMPLETION OF THE WORK.

REFLECTED CEILING PLAN

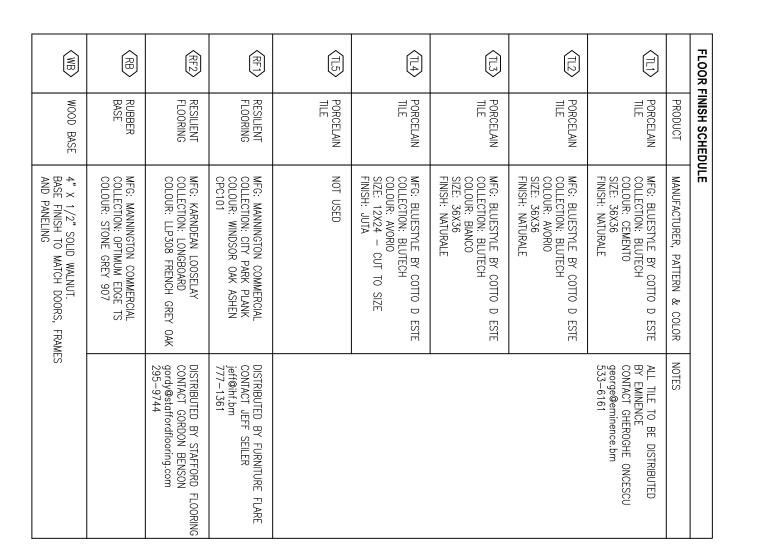




All Drawing, Specifications, and Related Documents are copyright of the architect and must be returned upon request. Reproduction of Drawings, Specifications, and Related Documents in part or whole is forbidden without the architects written



$\sqrt{3}$	FEB 20/19	ISSUED ADD #1
2	DEC 2018.	ISSUED FOR TENDER
$\overline{\Box}$	DEC 2018.	ISSUED FOR BUILDING PERMIT
REV.#	REV. Date	REV. Notes



	FINISH LEGEND:
	ABEA NIIC
	RF-> RESILIENT FLOORING
	TL-> TILE FLOOR FINISH
	WB) WOOD BASE
FLC	FLOOR FINISH NOTES:
<del>.</del>	CONTRACTOR TO ENSURE THAT THE FLOOR IS SMOOTH, LEVEL AND READY TO ACCEPT NEW FLOOR FINISH.
2.	TRANSITION BETWEEN FLOOR FINISH TYPES AT A DOOR, WILL OCCUR DIRECTLY BELOW THE CENTER LINE OF THE DOOR IN A CLOSED POSITION UNLESS NOTED OTHERWISE.
ų.	EXTEND FLOOR FINISH TO INTERIOR SIDE OF DOOR IN CLOSED POSITION AT BASE BUILDING DOORS, UNLESS NOTED OTHERWISE. INSTALL A FINISH TRANSITION STRIP AT EDGE OF FLOOR FINISH.
4.	PROVIDE TRANSITION FULL THICKNESS OF WALL AT DISSIMILAR FLOOR FINISH MATERIALS UNLESS NOTED OTHERWISE.
Ņ	WHERE FLOOR TILE IS SPECIFIED ENSURE ANTI FRACTURE MEMBRANE IS INSTALLED AFTER SELF LEVELING COMPOUND APPLIED.
<u>-</u> 6.	ALL FLOOR TILE TO BE INSTALLED WITH HAIRLINE JOINTS.
7.	PROVIDE TILE TL3 4" HIGH BASE C/W SCHLUTTER CAP TO BACK CORRIDOR AS NOTED.
.œ	REFER TO FINISH SCHEDULE FOR ALL FINISH SPECIFICATIONS







30 PARLIAMENT STREET HAMILTON, BERMUDA

FLOOR FINISH PLAN

18 032 PROJECT NO: SW DRAWN BY: DATE: NOV 2018 1/8"=1'-0" SCALE:



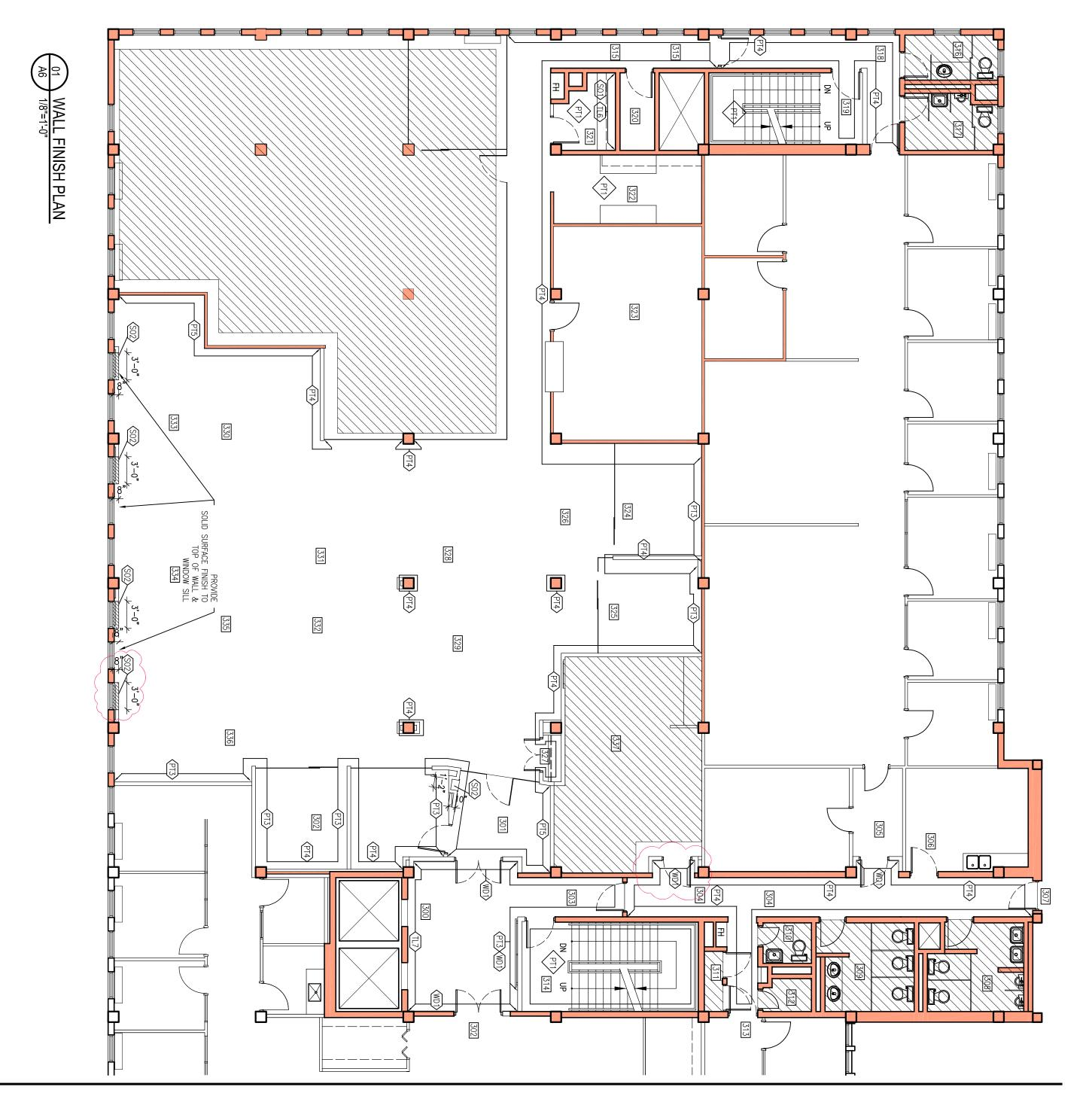
All Drawing, Specifications, and Related Documents are copyright of the architect and must be returned upon request. Reproduction of Drawings, Specifications, and Related Documents in part or whole is forbidden without the architects written



$\sqrt{3}$	FEB 20/19	ISSUED ADD #1
2	DEC 2018.	ISSUED FOR TENDER
$\triangle$	DEC 2018.	ISSUED FOR BUILDING PERMIT
REV.#	REV. Date	REV. Notes

	(TL6)	<b>(</b> SO2 <b>)</b>	(\$01)	(PT5)	(PT4)	⟨ <u>PT3</u> ⟩	<b>⟨</b> PT2 <b>⟩</b>	(PI1)		WALL & MISC.
PORCELAIN TILE (WALL)	CERAMIC WALL TILE	SOLID SURFACE	SOLID SURFACE	PAINT	PAINT	PAINT	PAINT	PAINT	PRODUCT	
MFG: BLUESTYLE BY COTTO D ESTE COLLECTION: BLUTECH COLOUR: BIANCO SIZE: 36X36 FINISH: LEVIGATA (POLISHED)	MFG: MARAZZI COLLECTION: COLOR CODE MNPY COLOUR: BIANCO LUX SIZE: 12X24	MFG: CAESARSTONE COLOUR: 4600 ORGANIC WHITE	MFG: CAESARSTONE COLOUR: 5131 CALACATTA NUVO	MFG: GLIDDEN COLOUR: TBC FINISH: EGGSHELL	MFG: GLIDDEN COLOUR: 20YY 33/066 CONTEMPORARY WHITE FINISH: EGGSHELL	MFG: GLIDDEN COLOUR: 20YY 43/083 SCROLL BEIGE FINISH: EGGSHELL	MFG: SHERWIN WILLIAMS COLOUR: SW7757 HIGH REFLECTIVE WHITE FINISH: FLAT	MFG: SHERWIN WILLIAMS COLOUR: SW7009 PEARLY WHITE 254—C2 FINISH: EGGSHELL	MANUFACTURER, PATTERN & COLOR	FINISH SCHEDULE
			COUNTERTOPS	WALLS	WALLS	WALLS	DRYWALL CEILINGS ONLY	WALLS	NOTES	


			]	
	MFG: MARAZZI COLLECTION: COLOR CODE MNPY COLOUR: BIANCO LUX SIZE: 12X24	CERAMIC WALL TILE	(TL6)	
	MFG: CAESARSTONE COLOUR: 4600 ORGANIC WHITE	SOLID SURFACE	\$02	
COUNTE	MFG: CAESARSTONE COLOUR: 5131 CALACATTA NUVO	SOLID SURFACE	(\$01)	
WALLS	MFG: GLIDDEN COLOUR: TBC FINISH: EGGSHELL	PAINT	(PTS)	
WALLS	MFG: GLIDDEN COLOUR: 20YY 33/066 CONTEMPORARY WHITE FINISH: EGGSHELL	PAINT	PT4	
WALLS	MFG: GLIDDEN COLOUR: 20YY 43/083 SCROLL BEIGE FINISH: EGGSHELL	PAINT	(PT3)	
DRYWALI CEILINGS	MFG: SHERWIN WILLIAMS COLOUR: SW7757 HIGH REFLECTIVE WHITE FINISH: FLAT	PAINT	PT2	
WALLS	MFG: SHERWIN WILLIAMS COLOUR: SW7009 PEARLY WHITE 254-C2 FINISH: EGGSHELL	PAINT	PTI	
NOTES	MANUFACTURER, PATTERN & COLOR	PRODUCT		
	FINISH SCHEDULE	MISC. FINI	WALL &	_
TIONS.	FINISH SCHEDULE FOR ALL FINISH SPECIFICATIONS	REFER TO	9.	
			'	
ESS STEEL	STEEL SCHLUTER EDGE UNLESS LL TILE IS NOT FULL HEIGHT PRO FDGF	STAINLESS S WHERE WALL	.∞	
ORNER: F	WHERE TILE IS SPECIFIED ON	ALL WALLS	7.	
PAINTED DOOF	OR & HARDWARE SCHEDULE FOR ALL	REFER TO DOG		
RWISE.	TO BE PAINTED PT-1 UNLESS NOTED OTH	ALL WALLS	. 2.	
OVE ADJAC	FINISH TO EXTEND TO ADJACENT BULKHEADS, ABOVE S, WINDOWS AND SIDELIGHTS, ETC.	WALL FINIS		
	NOTES:	WALL FINISH	<b>8</b>	
	WALL FINISH AND LOCATION	  - 	<u> </u>	
	ALL WALLS WITHIN A ROOM TO BE FINISHED WITH WALL FINISH INDICATED	PTT A	^	
	WOOD WALL PANELING	WD1) W		
	TILE WALL FINISH			
	NIC			
	AREA / ROOM NUMBER			
	FINISH LEGEND:	WALL FINIS		



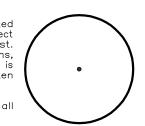


WALL FINISH PLAN

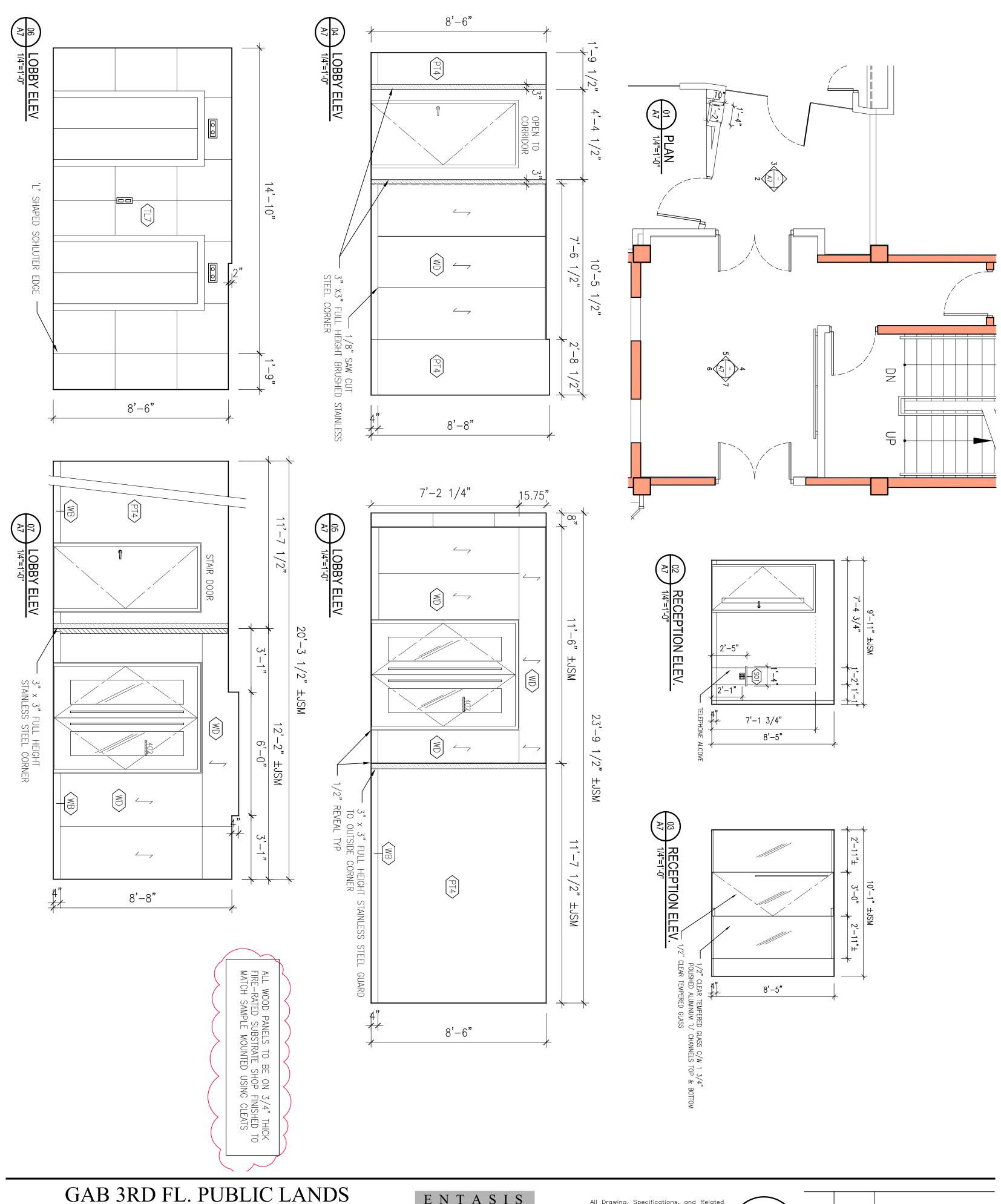
PROJECT NO	: 18 032
 DRAWN BY:	SW
DATE:	NOV 2018
SCALE:	1/8"=1'-0"



All Drawing, Specifications, and Related Documents are copyright of the architect and must be returned upon request. Reproduction of Drawings, Specifications, and Related Documents in part or whole is forbidden without the architects written permission.



\			
	$\sqrt{3}$	FEB20/19	ISSUED ADD #1
/	2	DEC 2018.	ISSUED FOR TENDER
	$\overline{\Box}$	DEC 2018.	ISSUED FOR BUILDING PERMIT
	REV.#	REV. Date	REV. Notes





30 PARLIAMENT STREET HAMILTON, BERMUDA


MILLWORK & LOBBY ELEVATIONS

 PROJECT NO:
 18 032

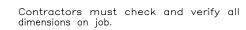
 DRAWN BY:
 SW

 DATE:
 NOV 2018

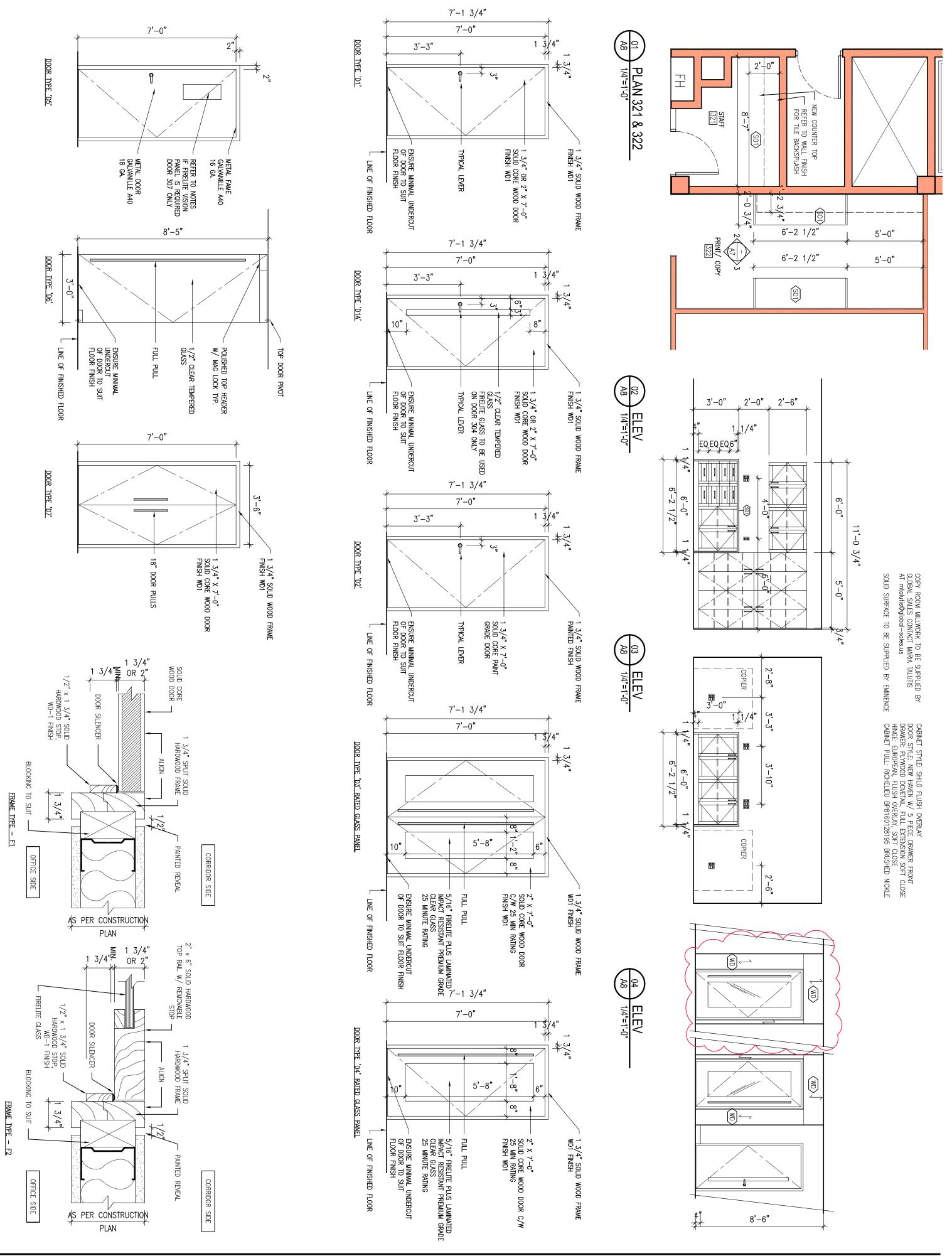
 SCALE:
 AS NOTED



All Drawing, Specifications, and Related Documents are copyright of the architect and must be returned upon request. Reproduction of Drawings, Specifications, and Related Documents in part or whole is forbidden without the architects written permission



•	$\sqrt{3}$	FEB 20/19	ISSUED ADD #1
	2	DEC 2018.	ISSUED FOR TENDER
	$\boxed{1}$	DEC 2018.	ISSUED FOR BUILDING PERMIT
	REV.#	REV. Date	REV. Notes






(& G

HEADER DETAILS
3"=1'-0"


### GAB 3RD FL. PUBLIC LANDS 30 PARLIAMENT STREET HAMILTON, BERMUDA PROJECT NO:

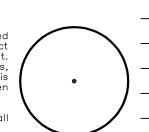
MILLWORK ELEVATIONS
DOOR & HEADER DEATILS

PROJECT NO:	18 032
 DRAWN BY:	SW
DATE:	NOV 2018
SCALE:	AS NOTED



All Drawing, Specifications, and Related Documents are copyright of the architect and must be returned upon request. Reproduction of Drawings, Specifications, and Related Documents in part or whole is forbidden without the architects written permission





	$\sqrt{3}$	FEB 20/19	ISSUED ADD #1
	2	DEC 2018.	ISSUED FOR TENDER
	$\triangle$	DEC 2018.	ISSUED FOR BUILDING PERMIT
_			

REV.# REV. Date REV. Notes

ROLLER CATCH									×			×		1	WD1		×			WD1			×		1 3/4"		RHR/LHR	D10		·6" X 7'-0"	3'-6	327
CONCEALED CLOSER W/ OVERHEAD STOP		× ×	× ×	×	×				×	×		×		01 ×	WD1		×		F2	WD1	×		×		1 3/4"		RYR	D4		.0" X 7'-0"	3'-0	326
FURNITURE SYSTEM DOOR																				l I					I		ı			I		325
FURNITURE SYSTEM DOOR															1										I		ı			ı		324
														-	PT					PT									×	" X 6'-10"	3'-4"	323
		×			×		F		×	×				WD1 X	W		×			WD1	×		×		1 3/4"		RH	D1A		·10" X 7'-0"	2'-1(	321
		×			×	×			×	×				×	PT	×		45		PT		×		45	1 3/4"		도	D5		)" X 7'-0"	3'-0"	320
		×			×			×	×					×	PT	×		45		WD1			×	45	1 3/4"		도	D1		)" X 7'-0"	3'-0"	319
		×			×				×	×				×	PT	×		45		WD1			×	45	1 3/4"		RHR	D1		)" X 7'-0"	3'-0"	318
	×	×			×	×		×	×	×				×	PT		×			PT			×		1 3/4"		도	D2		3" X 7'-0"	2'-8"	317
	×	×			×	×		×	×	×				×	PT		×			먹			×		2"		뫈	D2		3" X 7'-0"	2'-8"	316
		×			×				×	×				×	P	×				WD1			×		1 3/4"		도	D1A		)" X 7'-0"	3'-0"	315
		×			×				×	×				×	PT	×		45		WD1			×	45	1 3/4"		콘	D1		)" X 7'-0"	3'-0"	314
CONCEALED CLOSER W/ OVERHEAD STOP		×	× ×	×	×				×	×			×	) 1	WD1		×		F2	WD1			×		1 3/4"		RHR	D4		)" X 7'-0"	3'-0"	313
															밀				I	PT									×	-0" X 7'-0"	2'-0	312
					×		×		×	×				×	PT	×		45	ı	PT		×		45	1 3/4"		H H H	D5		3" X 7'-0"	2'-8"	311B
					×		×		×	×				X	 РТ	×		45	I	PT		×		45	1 3/4"		RHR	D5		3" X 7'-0"	2'-8"	311A
	×	×			×										PT					PT									×	" X 6'-10"	2'-0"	310
	×	×												T	PT					PT									×	" X 6'-10"	2'-8"	309
	×	×													PT					PT									×	" X 6'-10"	2'-8"	308
DOOR TO HAVE RATED VISION PANEL		× ×	×	×	×				×	×				X	X PT	×		60	I	PT		X		90	1 3/4"		RHR	D5	L	)" X 7'-0"	3'-0"	307
FIRELITE VISION PANEL		×			×				×	×				X	PT		×		F2	WD1			×		1 3/4"		H	D1A		10"X 7'-0"	2'-1	306
CONCEALED CLOSER W/ OVERHEAD STOP		× ×	× ×	×	×		_		×	×		×		)1	WD1		×		F2	WD1	×		×		2"		도	D4		)" X 7'-0"	3'-0"	305
FIRELITE VISION PANEL		×	×	×	×				×	×				×	X PT	×				WD1	×		×	<u> </u>	2"		RHR	D1A		" X 7'-0"	3'-0"	304
CONCEALED CLOSER W/ OVERHEAD STOP			× ×	×	×		_		×	×		×		<u> </u>	WD1		×		F2	WD1	×		×		2,		RHR/LHR	D3		" X 7'-0"	5'-0"	303
CONCEALED CLOSER W/ OVERHEAD STOP		× ×	×	×	×				×	×		×		<u> </u>	WD1		×		F1	WD1	×		×		1 3/4"		도	D1A	Г	)" X 7'-0"	3'-0"	302
CONCEALED CLOSER W/ OVERHEAD STOP		×	× ×	×	×				×		×	×				×				GL GL	×				1/2"		RHR	D6		)" X 8'-5"	3'-0"	301
CONCEALED CLOSER W/ OVERHEAD STOP		×	× ×	×	×		_		×	×		×		)1	WD1		×		F2	WD1	×		×		2"		RHR/LH	D3	1	)" X 7'-0"	5'-0"	300
																															FLOOR	THIRD
NOTES	KICK PLATE / MOP PLATE	FLOOR STOP	CARD READER  EGRESS BUTTON	MAGLOCK	CLOSER	STORAGE	DEADBOLT	PRIVACY	SILENCER	HINGES	PIVOT	PULL ' FULL PULL	PUSH PLATE/12" PULL	LEVER	FINISH	FRAMLESS METAL	WOOD	RATING	FRAME TYPE	FINISH	GLASS PANEL	METAL	WOOD	RATING	THICKNESS	SLIDING	SWING	NEW TYPE	EXISTING	SIZE OF DOOR		NUMBER
						'''	HARDWARE	\RDV	ΗA							∑ ⊞	FRAME									ìRS	DOORS					
-												SCHEDULE	SCH		RDW	AND HARDWARE		DOOR	NOR	INTERIOR	=											

### GAB 3RD FL. PUBLIC LANDS


30 PARLIAMENT STREET HAMILTON, BERMUDA

DOOR & FRAME SCHEDULE 
 PROJECT NO:
 18 032


 DRAWN BY:
 SW

 DATE:
 DEC 2018

 SCALE:
 AS NOTED



All Drawing, Specifications, and Related Documents are copyright of the architect and must be returned upon request. Reproduction of Drawings, Specifications, and Related Documents in part or whole is forbidden without the architects written permission



_			
	$\sqrt{3}$	FEB 20/19	ISSUED ADD #1
	2	DEC 2018.	ISSUED FOR TENDER
	$\triangle$	DEC 2018.	ISSUED FOR BUILDING PERMIT
	REV.#	REV. Date	REV. Notes

## **GENERAL DEMOLITION NOTES:**

- TRADES TO EXAMINE EXISTING CONDITIONS ON SITE AFFECTING THE WORK OF THIS DIVISION. NO CLAIM FOR PAYMENT SHALL BE MADE FOR EXTRA WORK MADE NECESSARY BY CIRCUMSTANCES ENCOUNTERED DUE TO CONDITIONS WHICH WERE VISIBLE UPON OR REASONABLY INFERABLE FROM AN EXAMINATION OF SITE PRIOR TO SUBMISSION OF THE QUOTE. THIS INCLUDES BUT IS NOT LIMITED TO SERVICES ABOVE THE CEILING.
- REFER TO MECHANICAL ELECTRICAL AND STRUCTURAL ENGINEER'S DRAWINGS FOR ALL LOCATIONS OF EXISTING MECHANICAL, ELECTRICAL AND LIFE SAFETY DEVICES TO BE REMOVED.
- IT SHALL BE THE TRADES RESPONSIBILITY TO PROTECT AND MAINTAIN THE INTEGRITY OF EXISTING FINISHES IN ALL BUILDING AREAS NOT SCHEDULED FOR DEMOLITION WORK.
- ANY DAMAGE TO EXISTING WALLS, OR FINISHES CAUSED BY DEMOLITION MUST BE REPAIRED AT CONTRACTORS EXPENSE. ANY DEMOLITION OCCURRING BEYOND THE SCOPE IDENTIFIED TO BE REFINISHED TO ORIGINAL CONDITION SHALL BE AT CONTRACTOR'S EXPENSE.

6

Ċī

- EXISTING CEILINGS, DRYWALL, FIXTURES, FITTINGS, FLOORING, MIRRORS ETC TO BE REMOVED ON GROUND AND UPPER LEVEL. TRADES TO PATCH REMAINING WALLS AND FLOOR SURFACES AS REQUIRED AFTER DEMOLITION. ALL STRIPPED SURFACES TO BE LEFT IN A RENDERED CONDITION SUITABLE TO RECEIVE NEW FINISHES.
- UPON COMPLETION OF THE WORK, ALL TOOLS, SURPLUS MATERIALS AND WASTE MATERIALS SHALL BE REMOVED. PROVIDE CLEAN UP EQUIPMENT AND LEAVE THE PREMISES IN CLEAN CONDITION.
- SEAL AND REPAIR CUTOUTS FOR ELECTRICAL PENETRATIONS IN FLOORS WALLS AND CEILINGS. FINISH TO MATCH ANY EXISTING ADJACENT FINISHES.

- CONTRACTOR TO PATCH AND REPAIR ANY WALLS, COLUMNS, CEILINGS ETC THAT ARE DAMAGED CURRENTLY OR BY CONSTRUCTION WORK.
- ALL SERVICES TO BE REMOVED ARE TO BE SAFELY CAPPED WITHIN THE WALL, FLOOR OR CEILING COMPLIANT WITH APPLICABLE CODES. REFER TO ENGINEER'S DRAWINGS.

.7

6.

5

9.

10.

œ

- ALL COMBUSTIBLE MATERIAL (INCLUDING WOOD AND WOOD PRODUCTS EXCEPT THOSE THAT PRODUCE UNDESIRABLE EMISSIONS) SHALL BE DELIVERED TO THE TYNES BAY WASTE TREATMENT FACILITY. ALL WASTE SUITABLE FOR A COVER MATERIAL SHALL BE DELIVERED TO THE PEMBROKE DUMP. BE DELIVERED TO
- ANY HAZARDOUS WASTE, FLUORESCENT LAMPS ME TE, SUCH AS PRODUCTS CONTAINING MERCURY (LIKE MERCURY SWITCHES), PCB'S( LIGHT BALLAST, MERCURY SWITCHES), PCB'S( LIGHT BALLAST, PERMICALS (PESTICIDES, OILS) SHALL NOT BE CILITY, EXCEPT DURING HAZARDOUS WASTE DROP OFF RRANGEMENT WITH THE WASTE MANAGEMENT SECTION OF RRANGEMENT SECTION OF RRANGEMENT SECTION OF REPARKS AND ENGINEERING.
- MISCELLANEOUS METAL SU-WITHOUT GLASS, SHALL BE
- ALL WHITE GOODS, SMALL OF CONTAMINANTS SUCH , SHALL BE CRATED OR FL L APPLIANCES, TV SETS, ETC. SHALL BE CLEARED AS MERCURY, PCB, REFRIGERANTS, OILS, ETC. THEY LATTENED BEFORE DELIVERY TO THE AIRPORT SITE.
- ALL UNSALVAGEABLE LUMBER IS TO BE STRIPPED OF PLASTER, EXPANDED WIRE MESH, STEEL ATTACHMENTS (EG. DOOR KNOBS, LOCK SETS, HINGES).
- ALTERNATIVELY, THE GENERAL FOR PERM

9.

# BE STRIPPED FROM THE SITE AND SHALL BE BAY SITE. GENERAL CONTRACTOR TO MAKE LITY MANAGEMENT PRIOR TO DROP-OFF.

## WASTE MANAGEMENT NO

- THE AIRPORT
- L NOT BE STE DROP OFF MENT SECTION O
- H AS DOOR FRAMES, WINDOW FRAMES, WITH OR DELIVERED TO THE AIRPORT DUMP SITE.
- ERAL CONTRACTOR MAY APPLY TO THE MINISTRY OF ISSION TO BURN LUMBER.

### TES:

- ALL METAL, PVC, GYPSUM BOARD SHALL WASTE MANAGEMENT FACILITY.

- THE LUMBER SHALL BE D FOR INCINERATION (CHIPP SIZES (LESS THAN 3"X 6" CONTRACTOR AND DELIVER WITH THE MANAGER OF DELIVERED TO THE TYNES BAY SITE IN A SIZE READY PED TO SMALL PIECES, SAY 3"X 3"X 3") OR LARGER 6"X 5") MAY BE STORED BY THE GENERAL ERED TO THE TYNES BAY SITE BY PRIOR ARRANGEMENT OF THE TYNES BAY SITE.

# ALL PLASTER, PLASTER LAT SHALL BE SIZED TO MANAC COMMINGLED WITH OTHER I TH, ETC. AND ASSOCIATED EXPANDED METAL GEABLE DIMENSIONS AND DELIVERED NOT DEMOLITION WASTE TO THE AIRPORT SITE.

10.

# EXISTING CARPET SHALL E DELIVERED TO THE TYNES ARRANGEMENTS WITH FACI

- THE SITE WILL BE OCCUPIED DURING CONSTRUCTION. THE CONTRACTOR SHALL MAINTAIN A FREE AND SAFE EGRESS ROUTE FROM THE BUILDING AT ALL TIMES. THE CONTRACTOR SHALL PROVIDE ALL PROTECTIVE MEASURES INCLUDING HOARDING AND TEMPORARY DUST PROOF PARTITIONS AS NOT TO ALLOW ANY DEBRIS TO MIGRATE THROUGHOUT THE BUILDING

# GENERAL SITE PROTECTION NOTES:

MAJOR NOISE GENERATING DEMOLITION AND CONSTRUCTION WILL ONLY BE PERMITTED AFTER REGULAR BUSINESS HOURS. MONDAY THRU FRIDAY 5:30 PM TO 8:00 AM. SATURDAY AND SUNDAY NO RESTRICTIONS.	THE CONTRACTOR SHALL PROVIDE PROVIDE TEMPORARY SIGNAGE FOR OUT OF SERVICE WASHROOMS .
N WILL	IGNAGE
ONLY	FOR

### GENERAL NOTES:

LIGHTING SCHEDULE

GENERAL NOTES:

17. 16. CONTRACTOR TO VERIFY FLOOR STENDER SUBMISSION, AND WILL A ENSURE PREMISES ARE MADE GO MAJOR LEVELING IS REQUIRED, B TO TENDER CLOSE. R SLAB CONDITION IS LEVEL AND INTACT, PRIOR TO L ACCEPT SITE AS IS AND ASSUME ALL COSTS TO GOOD AND ARE COMPLETED FOR INTENDED USE. IF , BRING TO THE ATTENTION OF THE DESIGNER PRIOR

THE TERM 'WORK" REFERRING TO THE TOTAL CONSTRUCTION AND RELATED SERVICES BY THE CONTRACTOR REQUIRED BY THE CONTRACT DOCUMENTS.

DIMENSIONS ARE GIVEN IN IMPERIAL MEASURE.

DRAWINGS ARE NOT TO BE SCALED.

ALL WORK IS TO BE DONE IN ACCORDANCE WITH THE BERMUDA BUILDING CODE 1996, AND ALL RELEVANT REVISIONS, RULES, REGULATIONS, CITY BYLAWS AND A RELATED TO WORK.

CONTRACTOR TO NOTIFY PROJECT MANAGER / DESIGNER OF ANY MODIFICATIONS CONSTRUCTION PRIOR TO COMMENCEMENT OF WORK.

2 X 2 RECESSED LED FIXTURE ON EMERGENCY POWER

LITHONIA LIGHTING; 2ALL2 SERIES 4000K

2 X 2 RECESSED LED FIXTURE

LITHONIA LIGHTING; 4000K

2ALL2

SERIES

**PRODUCT** 

MANUFACTURER,

- CONTRACTOR IS RESPONSIBLE FOR ALL ONGOING AND FINAL CLEAN UP.
- CONTRACTOR SHALL ORDER ALL MATERIALS IMMEDIATELY UPON AWARD OF

20.

∞.

- A SCHEDULE IS TO BE MADE IMMEDIATELY UPON AWARD OF CONTRACT AND DELIVERIES CONFIRMED. REVIEW SCHEDULE WITH PROJECT MANAGER / DESIGNER OWNER. ANY DELIVERIES RESULTING IN DELAYS TO THE CONSTRUCTION COMPLETION, OR THE SCHEDULE DATES, MUST BE REPORTED TO DESIGNER IMMEDIATELY. DESIGNER TO SUPPLY GENERAL CONTRACTOR WITH LIST OF OWNERS TRADES FOR SPECIFIC WORK AS DESCRIBED IN THE ATTACHED DRAWINGS. CONTRACT
- CONTRACTOR TO SUPPLY OWNER WITH MANUFACTURERS RECOMMENDED MAINTENANCE PROCEDURES AND INFORMATION. THIS INCLUDES ALL MATERIALS AND EQUIPMENT. ALL MATERIALS AND DATE OF SUBSTANTIA WORKMANSHIP MUST BE WARRANTEE FOR ONE YEAR FROM L COMPLETION.

**\Phi** 

RECESSED LED DOWN LIGHT

GOTHAM; 4" INCITO SOLID STATE

SUSPENDED LED CEILING LIGHT

RECESSED LED

ο, LENGTH <del>|</del>

RECESSED LED WALL WASHER

4,

EVO SOLID

STATE

SURFACE MOUNTED LED CEILING LIGHT

FINELITE; 4" APERTURE HP4 C/W DIFFUSER, 3500K

воттом

GLOW

RECESSED 6" LED STRIP LIGHT

EINELITE; 6" APERTURE 3500K (WASHROOMS) I

9.  $\dot{\infty}$ 

13.

15.

INSTALL ALL SPECIFIED PRODUCT AS PER MANUFACTURERS RECOMMENDED INSTALLATION METHODS AND PROCEDURES/INSTRUCTIONS.

PROTECT EXISTING FINISHES FROM DAMAGE DURING CONSTRUCTION.

EACH SUB CONTRACTOR IS RESPONSIBLE FOR CHECKING ALL CONSTRUCTIONMATERIALS AND DELIVERY ON SITE, AND TO PROVIDE ADEQUATE PROTECTION AND SECURITY OF THE SAME DURING CONSTRUCTION.

CONTRACTOR IS RESPONSIBLE FOR A COMPLETE JOB INCLUDING MECHANICAL, ELECTRICAL, STRUCTURAL AND ARCHITECTURAL AND THE CO-ORDINATION OF ALL TRADES.

12.

<u></u> 10.

CONTRACTOR TO ENSURE VARYING WALL THICKNESSES COORDINATE WITH DOOR FRAME SIZES.

ALL WALLS TO BE AT RIGHT ANGLES UNLESS OTHERWISE NOTED.

ENSURE THAT ALL TRADES STRUCTURAL, ELECTRICAL, MECHANICAL ETC. HAVE COMPLETED INSPECTIONS AS REQUIRED BY LOCAL BUILDING CODE AND FIRE REGULATIONS HAVE OCCURRED.

GENERAL CONTRACTOR TO OBTAIN ALL NECESSARY PERMITS.

CONTRACTOR TO CONFIRM ALL DIMENSIONS ON SITE. NO CONTRACT REVISIONS SITE EXTRAS WILL BE ALLOWED FOR FAILURE TO VERIFY SITE CONDITIONS. ANY DISCREPANCY TO BE BROUGHT TO THE ATTENTION OF PROJECT MANAGER/DESIGNER IMMEDIATELY.

R

CONTRACTOR TO VISIT SITE PRIOR TO COMMENCING SCOPE OF WORK TO FULLY ACQUAINT HIMSELF WITH ALL EXISTING CONDITIONS, MATERIALS AND FINISHES AND EXTENT OF WORK REQUIRED TO COMPLETE THE PROJECT.

ARCHITECTURAL DRAWINGS TO BE READ IN CONJUNCTION WITH MECHANICAL, ELECTRICAL, AND STRUCTURAL ENGINEERS DRAWINGS AND SPECIFICATIONS.

7.

6.

5

- PROVIDE TEMPORARY LIGHTING AND POWER AS REQUIRED TO COMPLETE WORKIGS.
- HACK AND REMOVE ON SITE

25. 24. 23.

22.

21.

- VERIFY ALL WALL OUTLET, SWITCH/DIMMER, THERMOSTAT, ETC., LOCATIONS WITH DESIGNER (OR DESIGNER'S REPRESENTATIVE).
- ALL MATERIALS TO BE NEW, UNLESS OTHERWISE

27.

WHEREVER THE WORDS
BE UNDERSTOOD TO ME MATERIALS, INSTALLA-REFERENCES. S "PROVIDE" OR "SUPPLY AND INSTALL" ARE USED, IT MEAN "PROVIDE AND INSTALL INCLUSIVE OF ALL LABOUT TESTING AND CONNECTIONS FOR THE ITEM/ITEMS VERILL OF ALL LABOUT TESTING AND CONNECTIONS FOR THE ITEM/ITEMS VERILL OF ALL LABOUT TESTING AND CONNECTIONS FOR THE ITEM/ITEMS VERILL OF ALL LABOUT TESTING AND CONNECTIONS FOR THE ITEM/ITEMS VERILL OF ALL LABOUT TESTING AND CONNECTIONS FOR THE ITEM/ITEMS VERILL OF ALL LABOUT TESTING AND CONNECTIONS FOR THE ITEM/ITEMS VERILL OF ALL LABOUT TESTING AND CONNECTIONS FOR THE ITEM/ITEMS VERILL OF ALL LABOUT TESTING AND CONNECTIONS FOR THE ITEM/ITEMS VERILL OF ALL LABOUT TESTING AND CONNECTIONS FOR THE ITEM/ITEMS VERILL OF ALL LABOUT TESTING AND CONNECTIONS FOR THE ITEM/ITEMS VERILL OF ALL LABOUT TESTING AND CONNECTIONS FOR THE ITEM/ITEMS VERILL OF ALL LABOUT TESTING AND CONNECTIONS FOR THE ITEM/ITEMS VERILL OF ALL LABOUT TESTING AND CONNECTIONS FOR THE ITEM/ITEMS VERILL OF ALL LABOUT TESTING AND CONNECTIONS FOR THE ITEM/ITEMS VERILL OF ALL LABOUT TESTING AND CONNECTIONS FOR THE ITEM/ITEMS VERILL OF ALL LABOUT TESTING AND CONNECTIONS FOR THE ITEM/ITEMS VERILL OF ALL LABOUT TESTING AND CONNECTIONS FOR THE ITEM/ITEMS VERILL OF ALL LABOUT TESTING AND CONNECTIONS FOR THE ITEM/ITEMS VERILL OF ALL LABOUT TESTING AND CONNECTIONS FOR THE ITEM/ITEMS VERILL OF ALL LABOUT TESTING AND CONNECTIONS FOR THE ITEM/ITEM AND CONNECTIONS FOR THE ITEM AND CONNECTIONS FOR TH WHICH IT SHALL UR,


### ALL LIGHTING TO BE AS NOTED. NO SINTERIOR DESIGNER. THE ELECTRICAL ALL CUTSHEETS FOR APPROVAL. SUBSTITUTIONS UNLESS APPROVED L SUB TRADE IS RESPONSIBLE TO FINELITE; 4" APERTURE HP4 4000K FLUSH DIFFUSER CORRIDORS STAIRWELLS 8' LENGTH

LIGHTING TO BE SUPPLIED BY IMPALA CONTACT: DON BOSTONIAN EMAIL: donbostonian@verizon.net PHONE: 201-741-8159

GAB 3RD FL. PUBLIC LANDS 18 032 PROJECT NO:  ${\sf SW}$ DRAWN BY: DEC 2018 DATE:

SCALE:

1/8"=1'-0"



All Drawing, Specifications, and Related Documents are copyright of the architect and must be returned upon request. Reproduction of Drawings, Specifications, and Related Documents in part or whole is forbidden without the architects written

Contractors must check and verify all dimensions on job.

•	$\sqrt{3}$	FEB 20/19	ISSUED ADD #1
	2	DEC 2018.	ISSUED FOR TENDER
	$\triangle$	DEC 2018.	ISSUED FOR BUILDING PERMIT
			·

REV.# REV. Date REV. Notes

### **LOCAL BENEFITS**

### (SOCIAL, ECONOMIC AND ENVIRONMENTAL)

	Apprent Please in	iceships/training opportunitiendicate whether the company of ceship or training opportunities of	es fers app	rentice	eships or training oppo	
NUMBER	<u>NAME</u>		NON BERMUDIAN	BERMUDIAN	APPRENTICESHIPS OFFERED BY YOUR (month/year)	OR TRAINING R COMPANY
	Please i	of employees/Bermudians  Indicate the total number of period ge of Bermudian employees.  NUMBER OF NON-BERMUDIANS:  NUMBER OF BERMUDIANS:  PERCENTAGE OF BERMUDIANS:	ANS:	mploye	ed by the company ar	nd the number and

Will the respondent use local businesses in their supply chain?
Yes No
If no, then please provide an explanation
Will the respondent use local sub-contractors (if applicable)?
Yes No
If no, then please provide an explanation
Safety, Health and Environmental Policies
Please indicate whether the company has a (i) safety and health policy, (ii) sustainable goods and/or services policy, and/or (iii) an environmental policy. If so, then please provide a copy.
Copy attached Yes No
Provide a copy of the respondents <b>Certificate of Incorporation</b> (if applicable).